

Larceny and Fraud Study 2013-2015 Research Findings



Background

Embezzlement Study 1997-1998

- The Commission conducted a study of felony embezzlement cases to examine the relationship between the amount embezzled and sentencing outcomes.
 - Analysis of felony embezzlement cases sentenced under truth-in-sentencing laws between January 1, 1995, and June 30, 1997.
- Since analysis revealed a relationship between dollar amount embezzled and the sentence received, new factors were added to Sections A, B, and C of the Larceny worksheets.

Larceny and Fraud Study 1999-2000

- The following year, the Commission conducted a study of larceny and fraud cases to examine the relationship between the amount of money or value of property stolen and sentencing outcomes.
- The Commission studied a sample of felony larceny and fraud cases sentenced in CY1998 and CY1999.
 - Sample excluded embezzlement because it had been examined in the previous study.
 - Certain other offenses were also excluded, such as motor vehicle theft and forging public record, since the statutory definition is not tied to value.

Larceny and Fraud Study 1999-2000

- Although many variations of the factors were tried, models with factors that were statistically significant were only marginally better than the existing guidelines model.
 - In addition, augmenting the sentencing guidelines to incorporate the potential factors would have added a layer of complexity for users when scoring and may not have yielded higher compliance rates.





2013-2015 Study Methodology

- The Commission approved a study of felony larceny and fraud offenses in order to examine the relationship between the value of money/property stolen and sentencing outcomes.
- Factors gathered through supplemental data were tested to try to improve the predictive ability of the guidelines model.

A sample was selected from FY2011 - FY2013 sentencing events. A stratified random sampling technique was used to under-sample grand larceny cases and over-sample other types of larcenies. This was done in order to ensure an adequate number of cases for non-grand larceny in the sample.

	Number of Sentencing Events
Grand Larceny	200
Embezzlement	600
Other Larcenies	400
Fraud	300
Total Sample	1,500

For the analysis, the sampled cases were weighted to reflect each subgroup's actual proportion in the population.

Identification of Offenses for the Study

Code Section	Description
§18.2-103	Shoplift, alter price tags >= \$200
§18.2-108(A)	Receive stolen goods-\$200 or more
§18.2-108.1	Receive stolen firearm
§18.2-115	Conversion by fraud of property titled to other, >=\$200
§18.2-116	Goods on approval, fail to pay or return goods-\$200 or more
§18.2-117	Bailee, fail to return animal, auto, etc \$200 or more
§18.2-118	Fail to return leased personal property-\$200 or more
§18.2-95(i)	Grand larceny - \$5 or more from person
§18.2-95(ii)	Grand larceny - \$200 or more not from person
§18.2-95(iii)	Larceny of firearm, regardless of value, not from person
§18.2-96.1	Altering, defacing, removing, possessing serial no. > \$200
§18.2-97	Larceny of animals (dog, horse, pony, mule, cow, steer, etc.)
§18.2-97	Larceny of animals and poultry worth less than \$200
§18.2-98	Larceny of bank notes, checks, etc. worth \$200 or more
§18.2-108.01(A)	Larceny \$200 or more with intent to sell or distribute
§18.2-108.01(B)	Sell etc. stolen property aggregate value \$200 or more
§18.2-114.1	Special commissioner, fail to account for money-\$200 or more
§18.2-111	Embezzlement, \$200 or more
§18.2-112	Embezzlement by public officer
§18.2-113	Fraudulent entry by financial officer

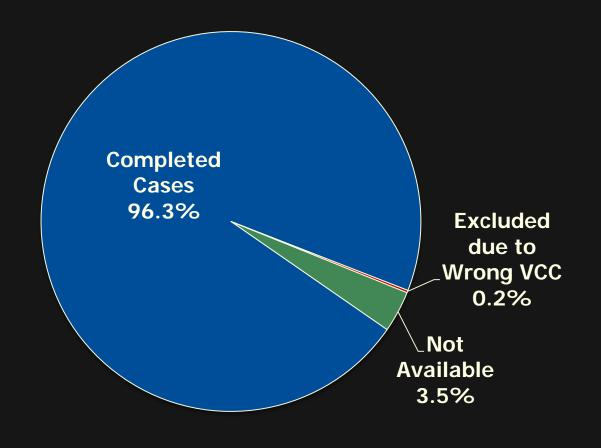
Identification of Offenses for the Study

Code Section	Description
§18.2-170	Forging - Coins or bank notes
§18.2-172	Forgery
§18.2-172	Uttering
§18.2-173	Possess forged bank notes or coins-10 or more
§18.2-178	Obtain money by false pretenses >=\$200
§18.2-178	Obtain signature, writing by false pretenses
§18.2-181	Bad checks, \$200 or more
§18.2-181.1	Bad checks, two or more w/in 90 days, >=\$200
§18.2-186(B)	False statement to obtain property/credit-\$200 or more
§18.2-186.3(D)	Identity Fraud - Financial loss greater than \$200
§18.2-187.1	False statement to obtain utilities, TV, \$200 or more
§18.2-188	False statement to obtain hotel/motel service, etc., >=\$200
§18.2-192(1,a)	Theft of credit card / numbers
§18.2-193	Forgery/uttering of credit card
§18.2-195(1)	Credit Card Fraud >= \$200 over 6 month period
§18.2-197	Receive goods from credit fraud-\$200 or more
§18.2-198	Airline/railroad ticket-obtain at discount price by fraud
§18.2-200.1	Fail to perform construction in return for advances, > \$200
§63.2-522	Fraudulently obtaining welfare asst Value \$200 or more
§63.2-523	Unauthorized use of food stamps - Value \$200 or more
§43-13	Intent to defraud funds not used to pay labor/supplies \$200+



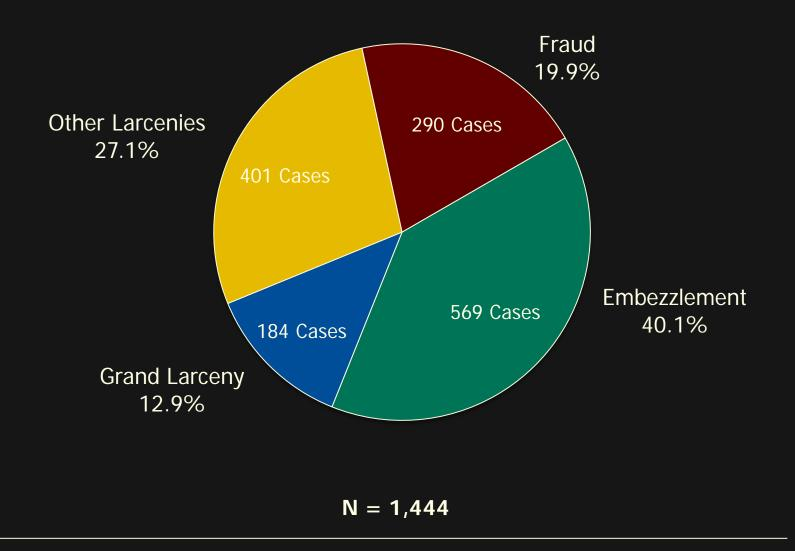
2013-2015 Study Findings

Larceny and Fraud Study 2013-2015 Sample Characteristics

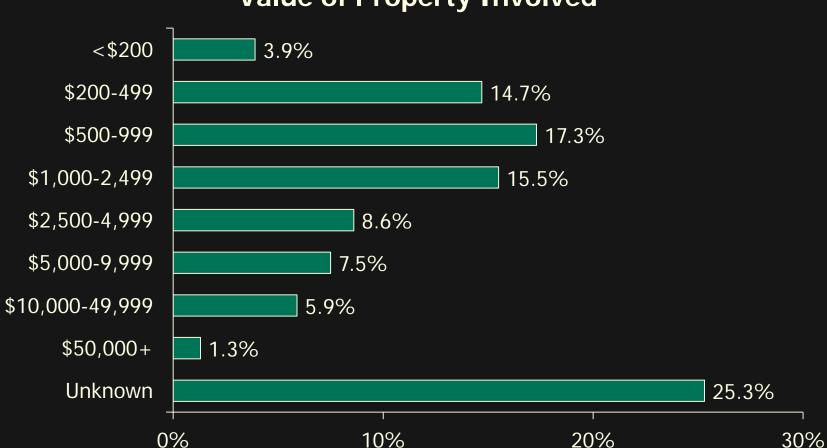


1,500 Cases Sampled

Larceny and Fraud Study 2013-2015 Sample Characteristics




Larceny and Fraud Study 2013-2015 **Sample Characteristics**




Value of Property Involved

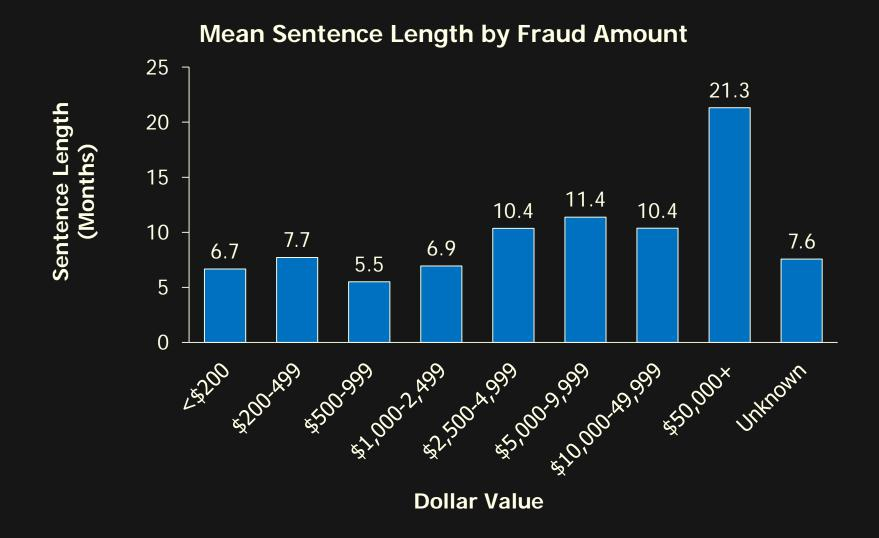


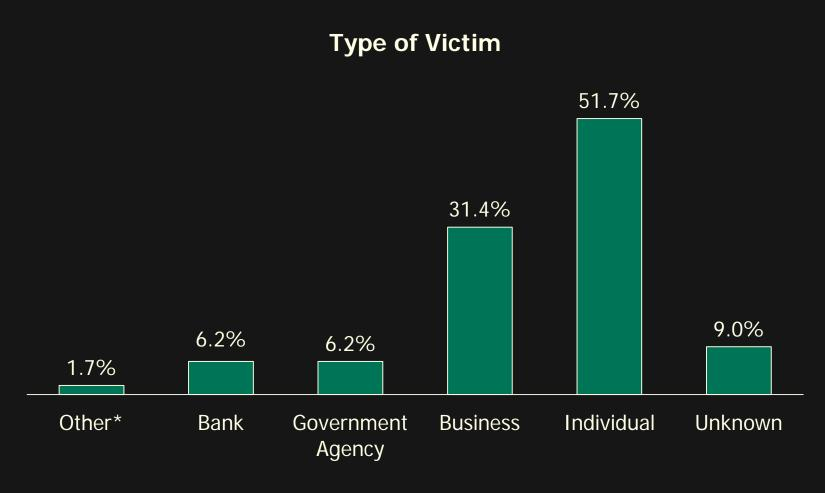
Fraud





Note: Cases that were assigned the wrong VCC or where the file could not be located were excluded.

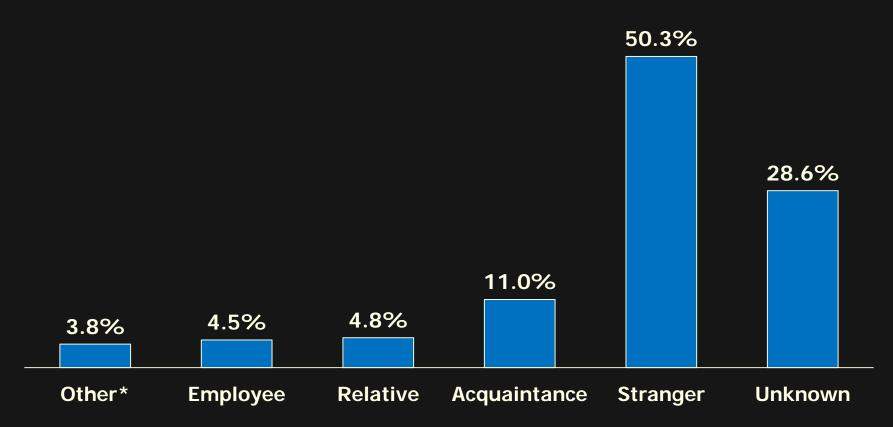




* "Other" includes non-profit and religious organizations

Note: Cases that were assigned the wrong VCC or where the file could not be located were excluded. Percentages may not total 100% because there may be multiple offenses in each sentencing event.

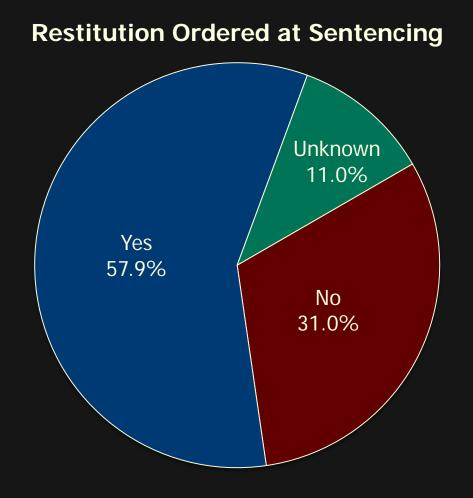
Offender's Relationship to Victim



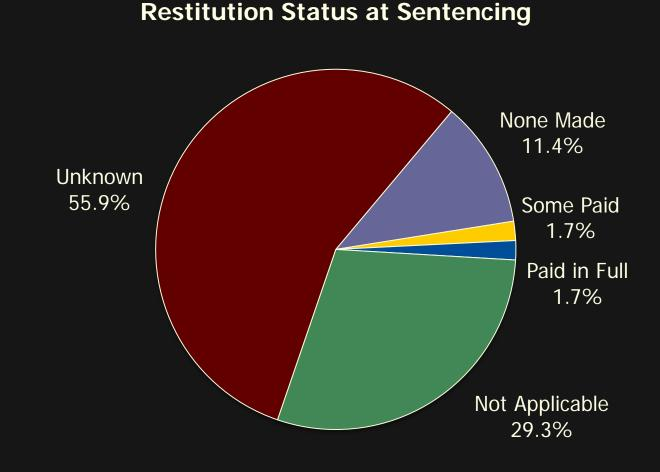
* "Other" includes caregivers and co-workers

Note: Cases that were assigned the wrong VCC or where the file could not be located were excluded. Percentages may not total 100% because there may be multiple offenses in each sentencing event.

20

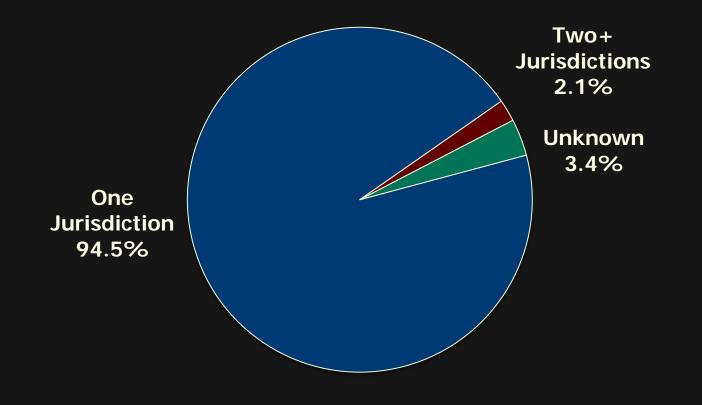


Note: Cases that were assigned the wrong VCC or where the file could not be located were excluded ²¹




Note: Cases that were assigned the wrong VCC or where the file could not be located were excluded ²²

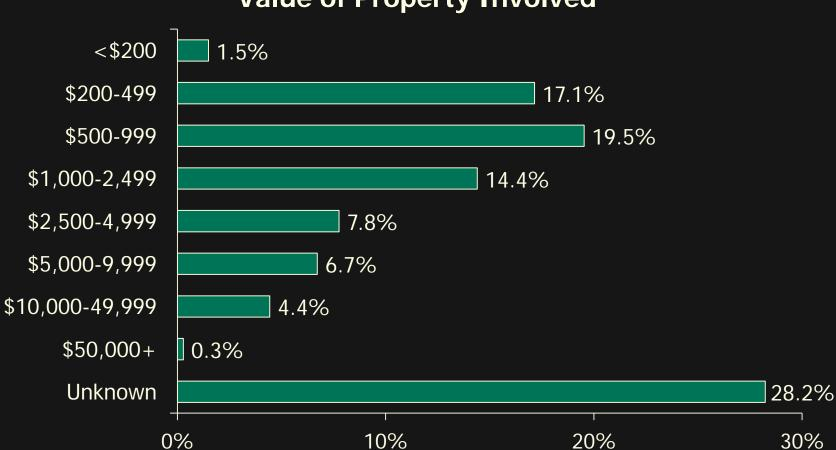




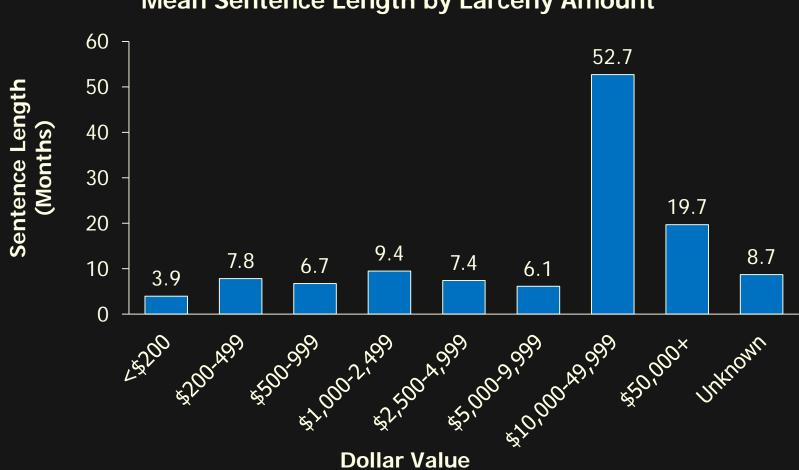


Larceny <u>- Excluding Embezzlement</u>





Value of Property Involved

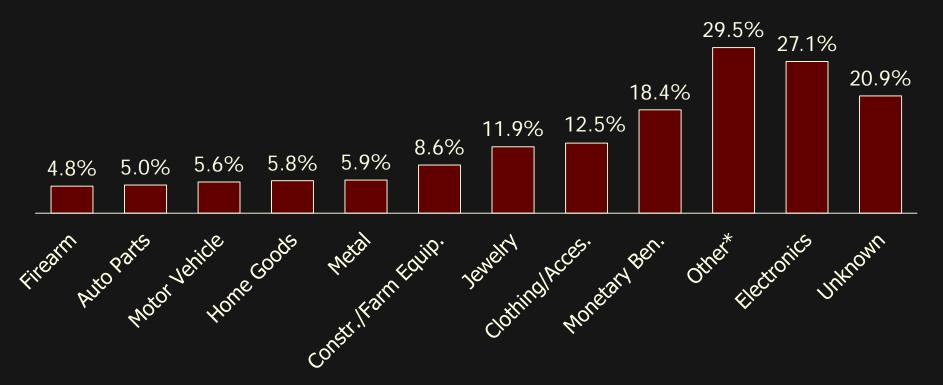


Mean Sentence Length by Larceny Amount

Note: Cases that were assigned the wrong VCC or where the file could not be located were excluded. For the analysis, the sampled cases were weighted to reflect each subgroup's actual proportion in the population.

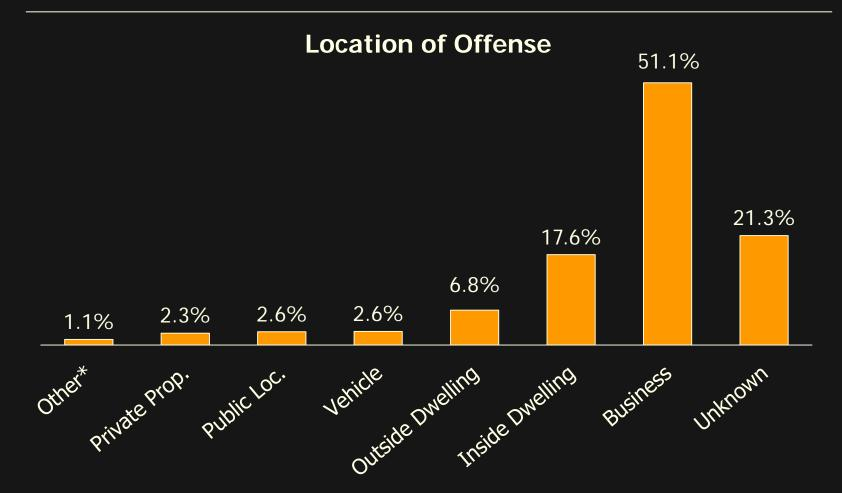
27

Type of Item(s) Involved



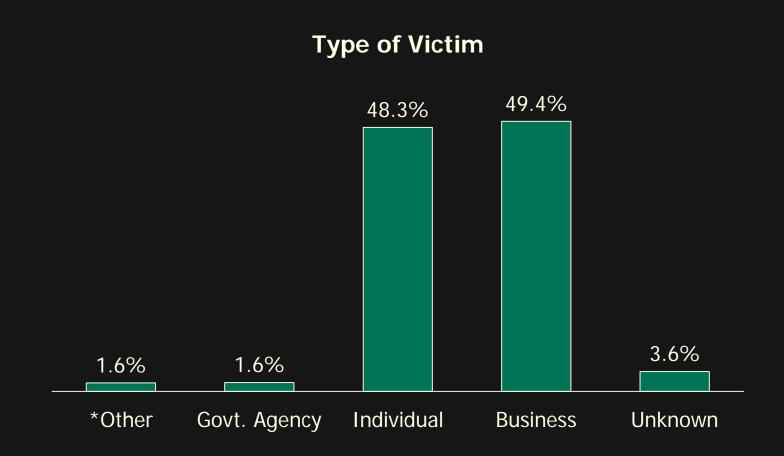
* "Other" includes bicycles, other weapons, sporting goods, cigarettes, and animals

Note: Cases that were assigned the wrong VCC or where the file could not be located were excluded. For the analysis, the sampled cases were weighted to reflect each subgroup's actual proportion in the population. Percentages may not total 100% because there may be multiple offenses/items in each sentencing event.



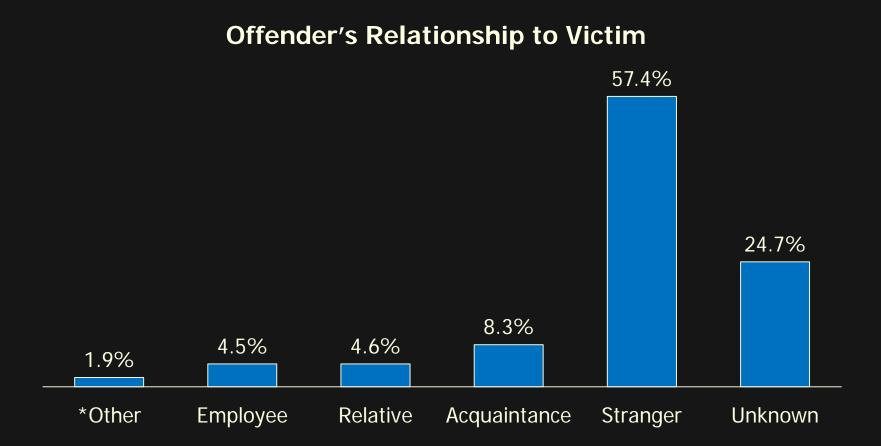
* "Other" includes school property, govt. offices, and religious organizations

Note: Cases that were assigned the wrong VCC or where the file could not be located were excluded. For the analysis, the sampled cases were weighted to reflect each subgroup's actual proportion in the population. Percentages may not total 100% because there may be multiple offenses in each sentencing event.



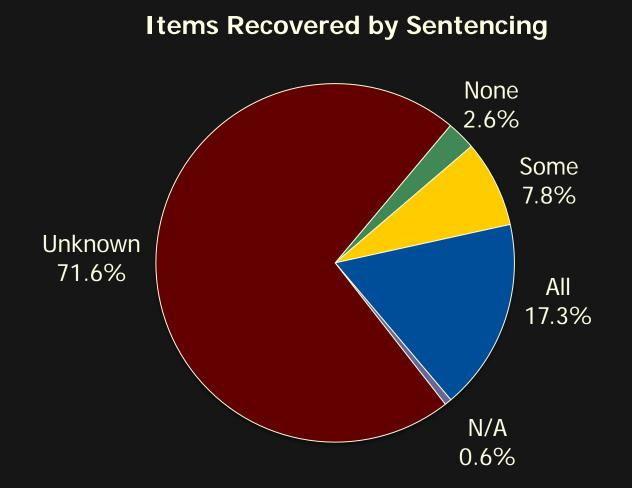
* "Other" includes schools, non-profit organizations, and banks

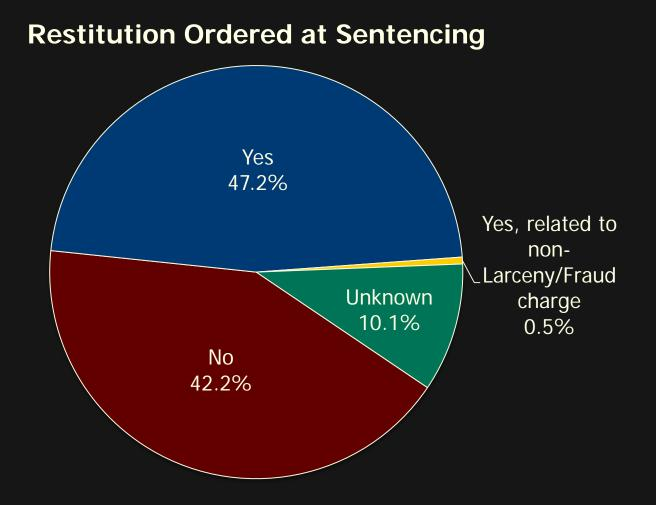
Note: Cases that were assigned the wrong VCC or where the file could not be located were excluded. For the analysis, the sampled cases were weighted to reflect each subgroup's actual proportion in the population. Percentages may not total 100% because there may be multiple offenses in each sentencing event.

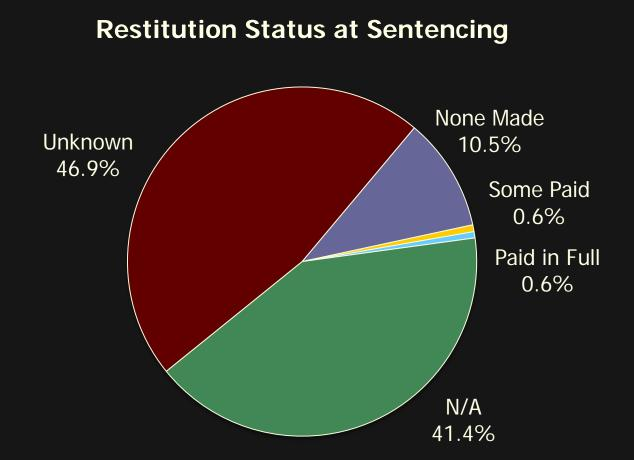


* "Other" includes significant other, student, volunteer, caregiver, and co-worker

Note: Cases that were assigned the wrong VCC or where the file could not be located were excluded. For the analysis, the sampled cases were weighted to reflect each subgroup's actual proportion in the population. Percentages may not total 100% because there may be multiple offenses in each sentencing event.







Two+ **Jurisdictions** 0.6% Unknown 3.3% One Jurisdiction 96.1%

Number of Jurisdictions in Which Offender Convicted

Note: Cases that were assigned the wrong VCC or where the file could not be located were excluded. For the analysis, the sampled cases were weighted to reflect each subgroup's actual proportion in the population.

35

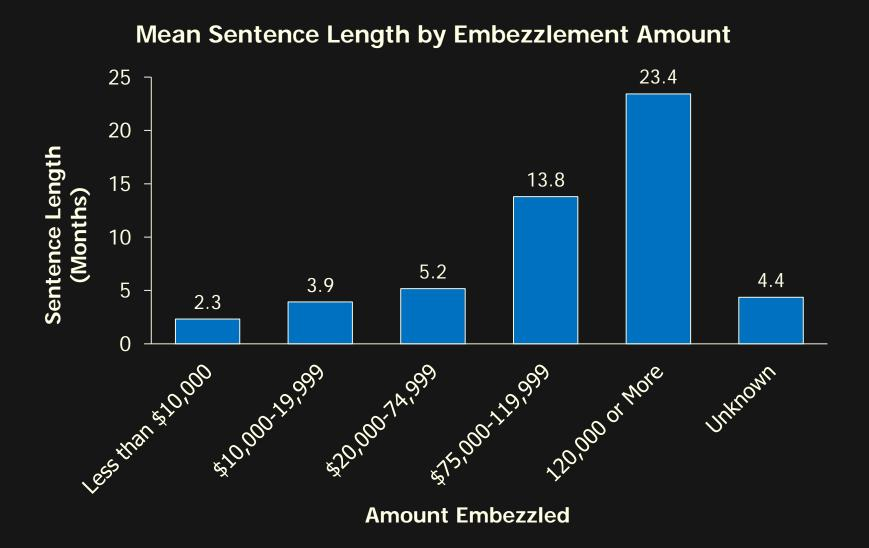


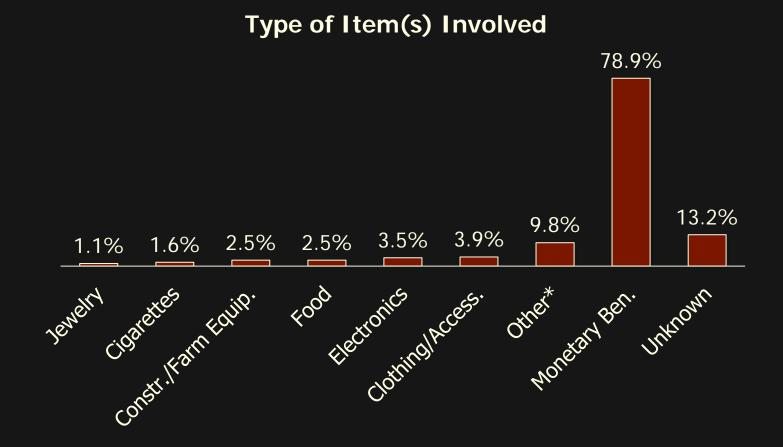
Embezzlement



Value of Property Involved

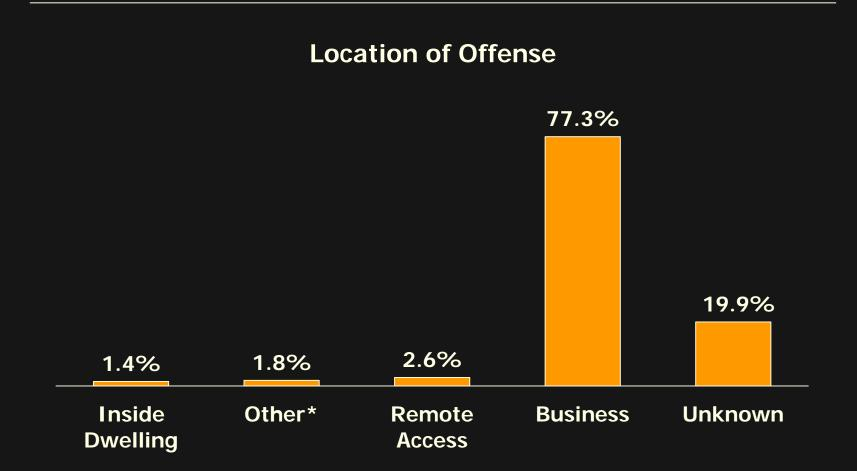
Note: Cases that were assigned the wrong VCC or where the file could not be located were excluded.





* "Other" includes scrap metal, automotive goods, and household goods

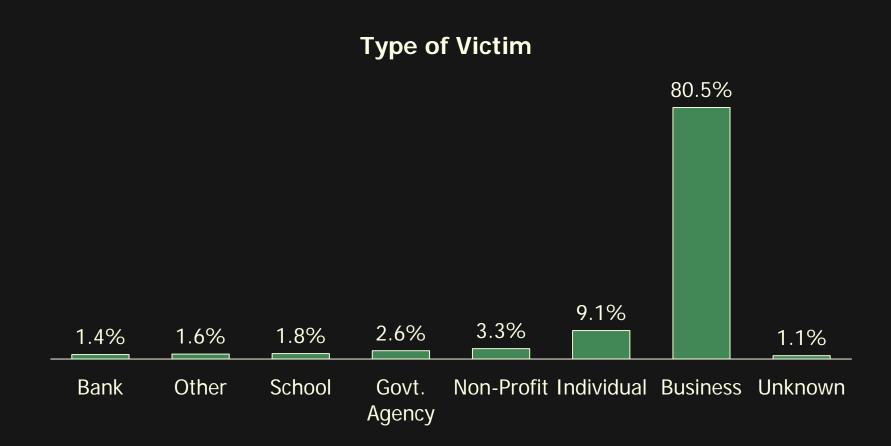
Note: Cases that were assigned the wrong VCC or where the file could not be located were excluded. Percentages may not total 100% because there may be multiple offenses/items in each sentencing event. ³⁹




* "Other" includes govt. offices, school property, outside of a residence, and other private property

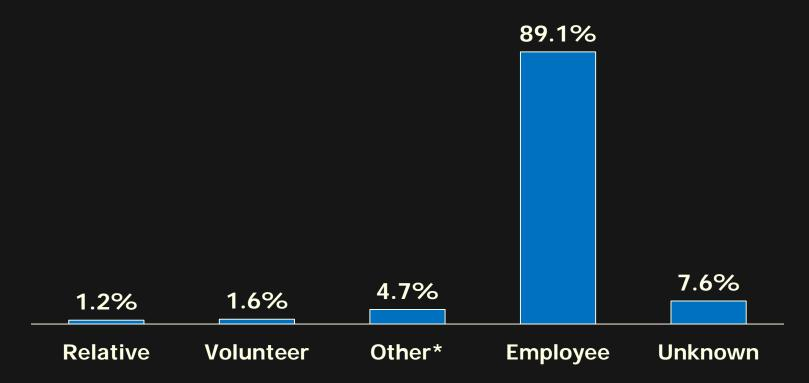
Note: Cases that were assigned the wrong VCC or where the file could not be located were excluded. Percentages may not total 100% because there may be multiple offenses in each sentencing event.

40



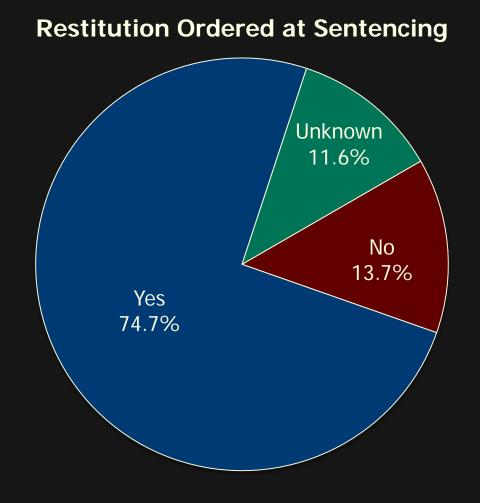
Note: Cases that were assigned the wrong VCC or where the file could not be located were excluded. Percentages may not total 100% because there may be multiple offenses in each sentencing event.



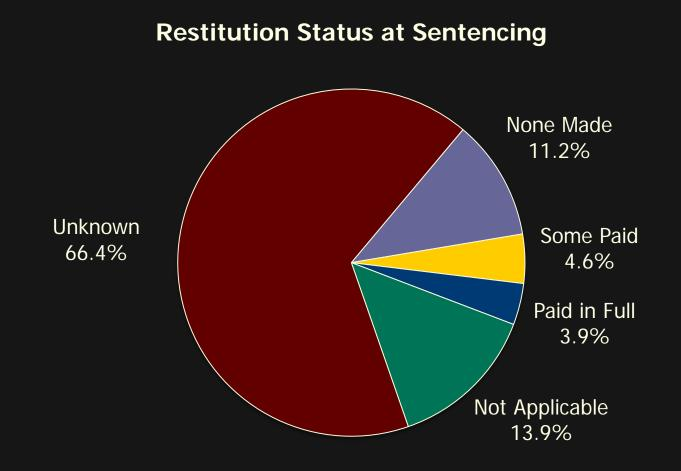


* "Other" includes acquaintances, authority figures, attorneys, and financial advisors

Note: Cases that were assigned the wrong VCC or where the file could not be located were excluded. Percentages may not total 100% because there may be multiple offenses in each sentencing event.



Note: Cases that were assigned the wrong VCC or where the file could not be located were excluded ⁴³





2013-2015 Study Findings

Larceny and Fraud Study 2013-2015 Findings

Compliance for offenses included in the sample is fairly high with relatively balanced departures.

	Fraud	Larceny (Excl. Embezzlement)	Embezzlement
Compliance	83.8%	82.2%	84.1%
Mitigation	10.3%	8.3%	5.4%
Aggravation	6.0%	9.5%	10.5%

Current Compliance

* Worksheets with scoring errors or missing monetary value were excluded from the analysis. For the analysis, the sampled cases were weighted to reflect each subgroup's actual proportion in the population.

Larceny and Fraud Study 2013-2015 Findings

- Staff explored numerous permutations of potential factors to determine whether adding a factor to the Guidelines would increase compliance for larceny and/or fraud cases.
 - Non-Embezzlement Larceny and Fraud
 - None of the models incorporating additional factors would improve projected compliance.
 - **Embezzlement**
 - The existing factor on the worksheets relating to amount embezzled works fairly well to predict judicial sentencing decisions.
 - However, one modification to Section A would serve to slightly increase compliance for this offense – this will be discussed in the following presentation.

